

Outflow velocity and composition maps with SPICE: synergy with the other instruments on Solar Orbiter

A. Giunta, A. Fludra, M. Caldwell, T. Grundy, S. Guest, S. Sidher and the SPICE team

RAL Space, STFC, Harwell Oxford, UK






- The SPICE spectrometer:
 - Main features (optical unit, spectral range and resolution, field-of-view)
 - Observables and derived quantities (intensity, velocity, density, composition maps)
- Solar Orbiter key scientific questions:
 - SPICE and METIS contributions: Synergy and Challenge

- Synergy with the other instruments on Solar Orbiter:
 - How to support the linking between SPICE and METIS observations

The SPICE spectrometer: Main features





A Toroidal Variable Line Space *grating* images a choice of 4 spectrometer slits.

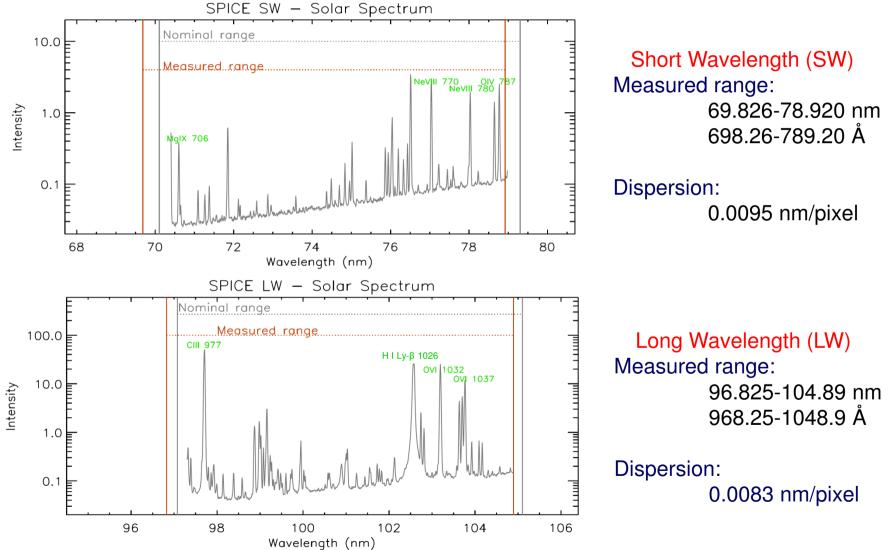
Slit imaged onto two 1024 x 1024 intensified Active Pixel Sensor *detectors*.

Two *spectral bands* are recorded simultaneously.

The SPICE spectrometer: Main features



Spectral range and resolution



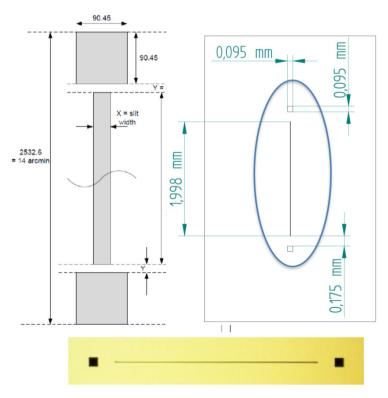
¹⁹⁻²³ Rebrarabee 20089, ISSET Berworkshop, Padua, Italy

The SPICE spectrometer: Main features




Slits and Field-of-View (FOV)

- Four *slits* (2", 4", 6", 30"), 2"= 6 μm, 500 km resolution at perihelion
- Narrow slits are 11 arcmin long, plus 30x30 arcsec window at each end. Total length 14'.



- *FOV* at 0.3 AU (solid line) and at 0.7 AU (dashed line)

- 16'x14' area
- 14'=slit length including windows
- 11'=narrow slit length



The SPICE spectrometer: Observables



Intensity, velocity and density maps

Quantitative knowledge of the physical Observations of emission lines from a wide and chemical state of the plasmas in range of ionized atoms of H, C, O, N, Ne, S, the solar atmosphere (sources of Mg, Si, and Fe, covering temperatures from outflows and ejection processes) 10,000 to 10 million K Intensity maps Velocity maps **Density maps** Ne VIII 770 Å Density from OV 762Å/761Å Doppler vel. from Ne VIII 770 Å 25 25 F 20 20 20 10.1 Solar-Y (pixel) 0 15 15 log(N_e) (Km s⁻¹) (cm⁻¹) 10 8.3 6 8 10 12 14 0 2 4 0 2 4 6 8 10 12 14 0 2 4 6 8 10 12 14 Solar-X (pixel)

Observations of 17th April 2009 12:00-16:00 UT made by SOHO/SUMER, JOP220/HOP109

The SPICE spectrometer: Observables



Composition (or FIP bias) maps

SPICE is the only instrument on Solar Orbiter that can investigate elemental abundances on the Sun surface and specifically the *separation of the elements according to the First Ionisation Potential* (FIP).

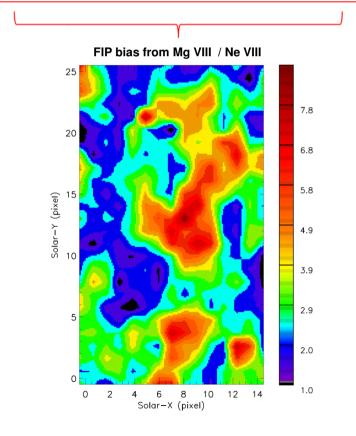
Through the FIP effect there is a preferential enhancement of elements with low FIP (e.g. Si, Mg, Fe) compared to those with high FIP (e.g. H, C,O, Ne).

The FIP bias depends on the source region on the Sun.

 \mathbf{V}

Connection to solar wind structures observed by in-situ instruments

Observations of emission lines from low FIP (Fe III, Mg VIII, IX) and high FIP (C II, III, O II, III, IV, V, VI, Ne VIII, Ar IV, V) elements to derive the FIP maps using a range of models (e.g. line ratios, emission measure).



Solar Orbiter key scientific questions



SPICE and METIS contributions

Solar Orbiter top-level questions	SPICE contribution (SPICE manual – SPICE-RAL-RP-0002)	METIS contribution (METIS instrument paper – Antonucci et al. 2019)
1. What drives the solar wind and where does the magnetic field originate?	Identify features that give rise to solar wind and follow the evolution of source regions.	Investigate the region where solar wind is accelerated to near its asymptotic values.
2. How do solar transients drive heliospheric variability?	Identify jets, areas of coronal dimming; characterise shocks in low corona and investigate plasmas in proto-CME on disk.	Investigate the region where the first, most dramatic phase of the propagation of CMEs sources occurs.
3. How do solar eruptions produce the energetic particle radiation that fills the heliosphere?	Identify jets and reconnection sites that give rise to SEPs and provide thermodynamic characteristics of plasmas is SEPs sources.	Identify the path of shock fronts accelerating particles in the solar corona.
4. How does the solar dynamo work and drive connections between the Sun and the heliosphere?	Determine evolution of magnetised regions via the study of EUV emission and provide constraints on meridional circulation at high latitude.	Study of the overall magnetic configuration by identifying the closed and open magnetic field regions in the corona.



Synergy between SPICE and METIS: top-level questions 1 and 2

Question 1: source of solar wind and coronal magnetic field

SPICE Identify features that give rise to solar wind and follow the evolution of source regions. *METIS* Investigate the region where solar wind is accelerated to near its asymptotic values.

Complement each other: small SPICE FOV (outflow velocity and composition at the source regions) into a wider METIS context (measurements of Doppler dimming effect and outflow velocity of neutral H/proton component).

Question 2: how solar transients drive heliospheric variability

SPICE Identify jets, areas of coronal dimming; characterise shocks in low corona and investigate plasmas in proto-CME on disk.

METIS

Investigate the region where the first, most dramatic phase of the propagation of CMEs sources occurs.

Identify where the CMEs come from (SPICE) and follow the very first phase of its evolution (METIS).



Synergy between SPICE and METIS: top-level questions 3 and 4

Question 3: solar eruptions and SEPs

SPICE Identify jets and reconnection sites that give rise to SEPs and provide plasma thermodynamic characteristics. *METIS* Identify the path of shock fronts accelerating particles in the solar corona.

Identify jets and reconnection sites from where SEPs originate (SPICE) and identify the path of shock fronts of SEPs (METIS).

Question 4: solar dynamo and connections between Sun and heliosphere

SPICE

Determine evolution of magnetised regions via the study of EUV emission and provide constraints on meridional circulation at high latitude. *METIS* Study of the overall magnetic configuration by identifying the closed and open magnetic field regions in the corona.

Follow evolution of magnetised regions, closed and open magnetic field lines at the Sun surface (SPICE) and study of the overall magnetic configuration (METIS).



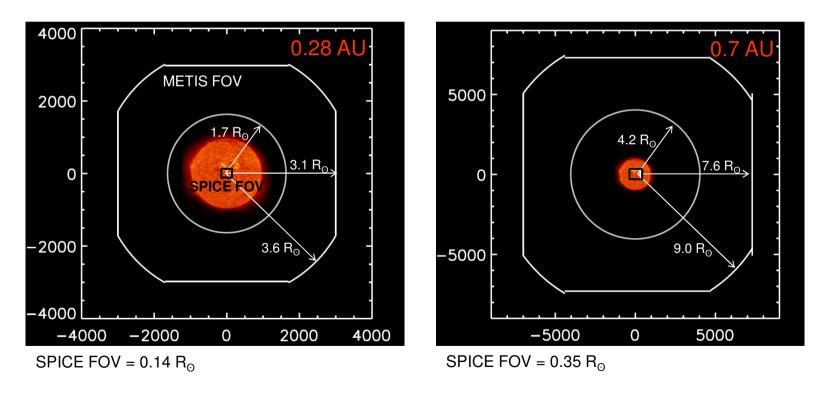
Challenge of SPICE and METIS observations

The main challenge is to the *pointing* and the *solar distance*.

Sun centre

SPICE will observe only in the middle of the Sun and will miss any possible feature that could be an important source.

METIS will prevent direct sunlight reaching the focal plane even for a distance <0.51 AU.

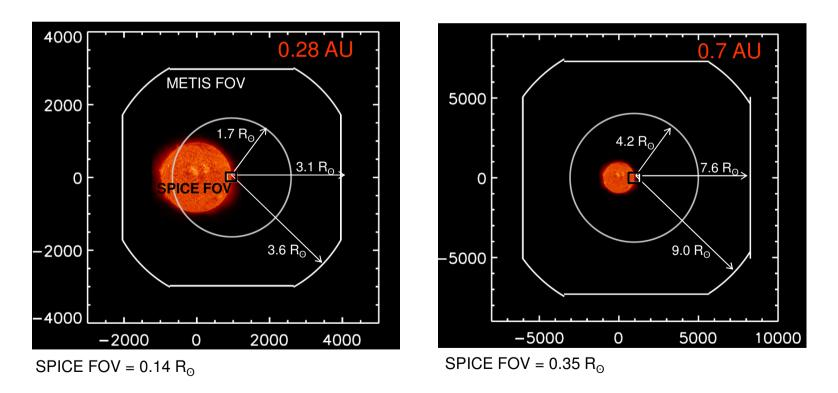




Challenge of SPICE and METIS observations

Off-pointing (including solar limb pointing)

SPICE will be able to observe and track any solar feature. METIS can observe only if the solar distance is >0.51 AU otherwise the door will have to be closed to prevent stray light problems.



Synergy with other Solar Orbiter instruments



Support of SPICE and METIS synergy

As part of the Solar Orbiter payload, the link between SPICE and METIS observations will be supported by the other Remote Sensing (RS) and In-Situ (IS) instruments.

In particular the connection and analysis of the information acquired by SPICE and METIS can be strongly supported by the following instruments:

RS instruments: •

- EUI
- PHI
- Full disk observations for global view and context (EUI/FSI and PHI/FDT) but also high resolution measurements to be compared directly with SPICE FOV (EUI/HRI and PHI/HRT).

IS instruments: ٠

- SWAEPD

To connect composition from the source on the Sun up to the spacecraft position (SWA/HIS) and detect the evolution of energetic particles.





- SPICE and METIS complement each other allowing to *track solar features from the Sun surface up to the outer corona* before reaching the spacecraft.
- The *challenge* due to the pointing and instrument constraints at different solar distances during off-pointing can be *reduced by a careful planning*.

• The other instruments on Solar Orbiter, both RS (in particular *EUI and PHI*) and IS (in particular *SWA and EPD*) can *fulfil the gaps* in the measurements taken by SPICE and METIS and support their synergy.